Table1:

Percentage of different crimes motivated by drug use

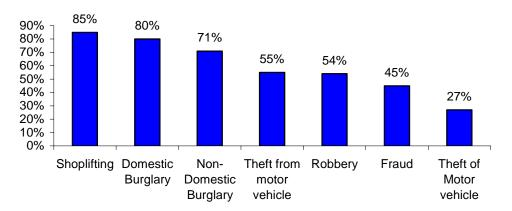


Table 2:

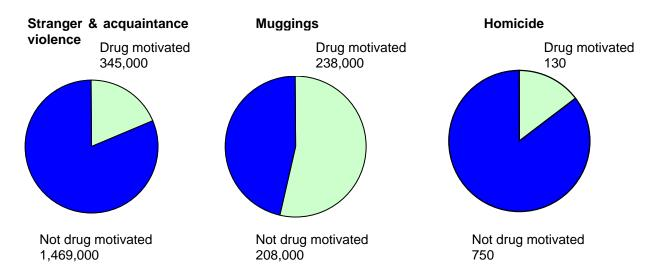


Table 3:

Top 10% of offenders (30,000) users using heroin and /or crack £11bn



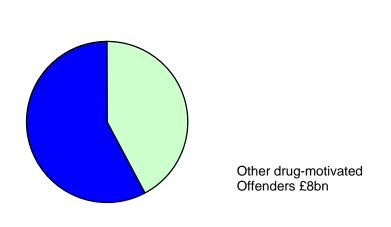
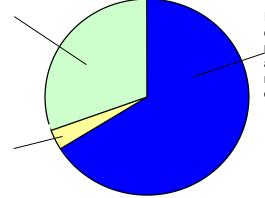


Table 4:

Criminal Networks mapped across MPD

Not involved in drugs 30.5%



Involved in drugs & other criminal activity (includes murder, kidnap, firearms, serious assault, people trafficking, money laundering and other offences) 66%

Involved in drugs only 3.5%