# Home Office PA Tracker Fields

#### **Arrest Information**

Crime Report Number Custody Number Date of Arrest First Name Last Name Date of Birth Age Gender Ethnicity Offence Type Police Bail

#### <u>Outcome</u>

Arrest outcome Date of arrest outcome

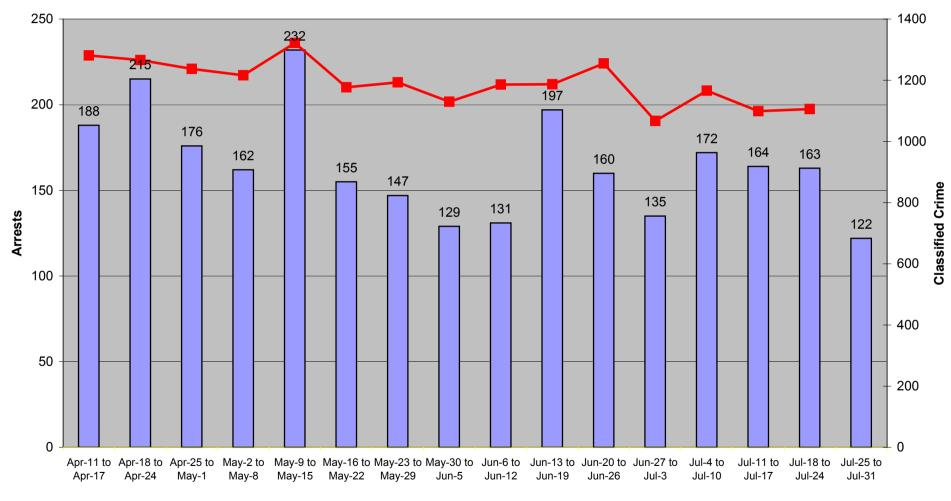
#### First Court Appearance

Date Appearance outcome Conditions if bailed

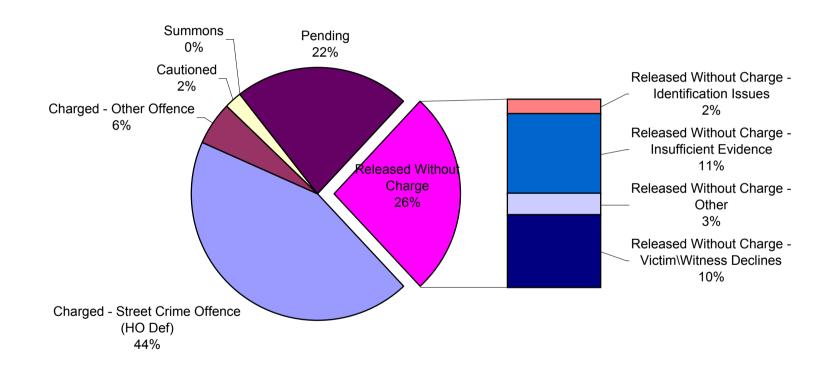
#### Final outcome

Disposal Summary (if other) Date of final outcome Sentence Concurrent/Consecutive Notes

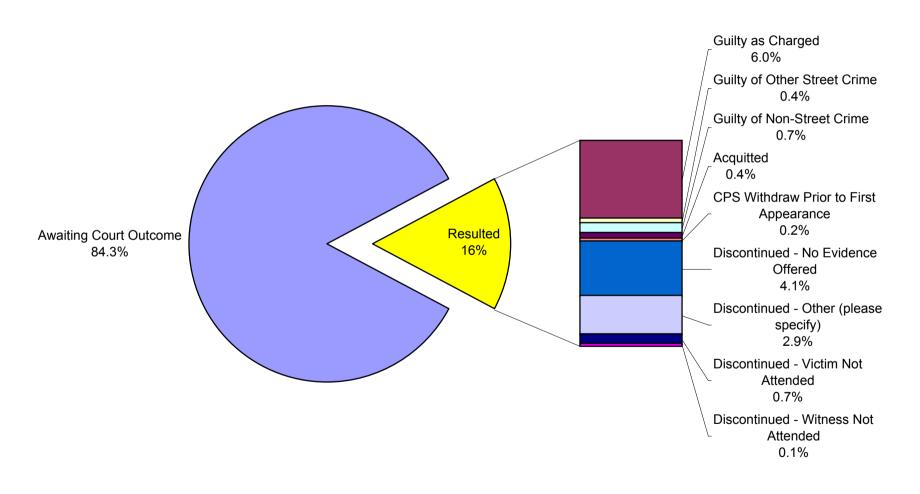
### Home Office PA Tracker MPS Total Arrests by Week w/e 31st July 2002



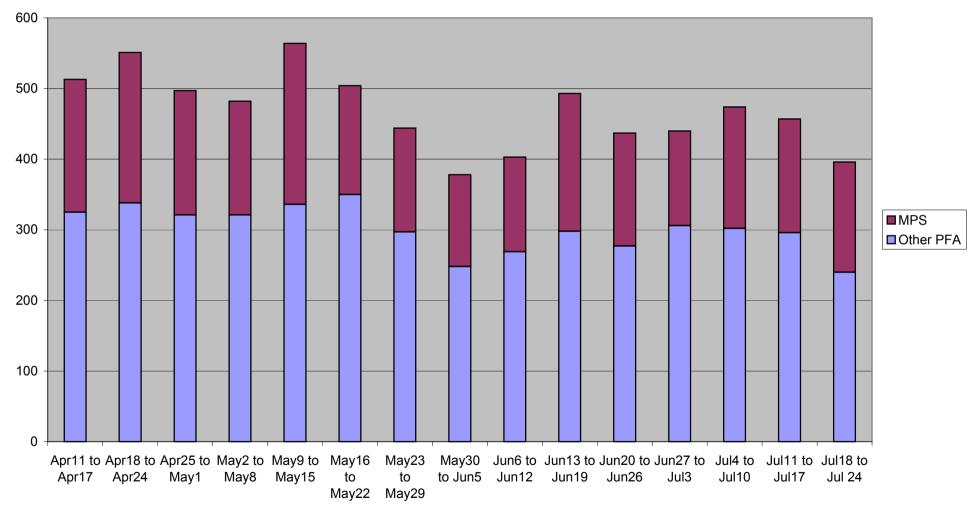
### Home Office PA Tracker MPS Arrest Outcomes w/e 31st July 2002



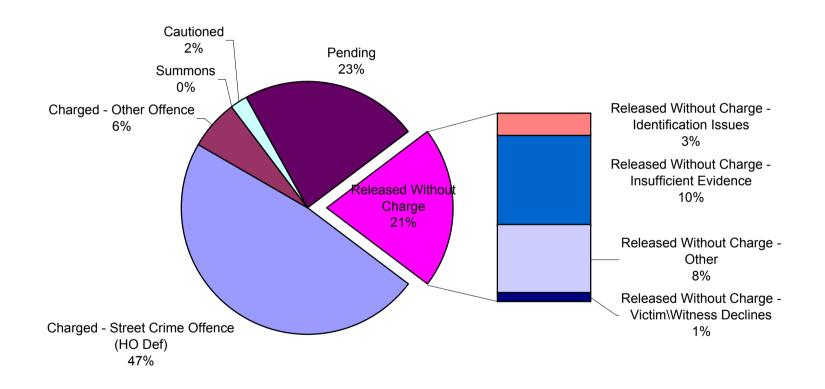
#### Home Office PA Tracker MPS Court Outcomes w/e 31st July 2002

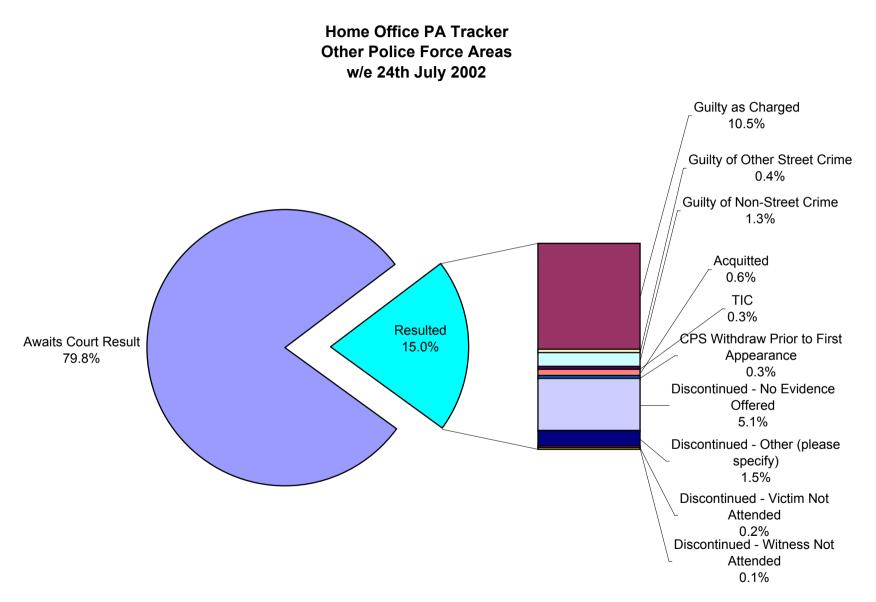


### Home Office PA Tracker Arrests by Week



### Home Office PA Tracker Other Police Force Areas w/e 24th July 2002





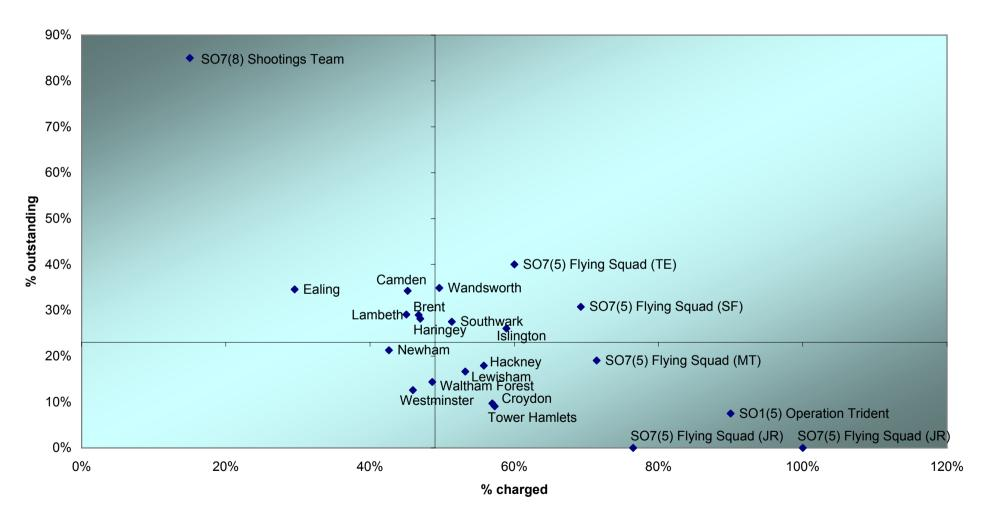
	Bocu	Metropolitan Police - Brent	Metropolitan Police - Camden	Metropolitan Police - Croydon	Metropolitan Police - Ealing	Metropolitan Police - Hackney	Metropolitan Police - Haringey	Metropolitan Police - Islington	Metropolitan Police - Lambeth	Metropolitan Police - Lewisham	Metropolitan Police - Newham	Metropolitan Police - Southwark	Metropolitan Police - Tower Hamlets	Metropolitan Police - Waltham Forest	Metropolitan Police - Wandsworth	Metropolitan Police - Westminster	SO1 (5) Operation Trident	SO7 (2) Projects	SO7 (5) Flying Squad - JR	SO7 (5) Flying Squad - MT	SO7 (5) Flying Squad - SF	SO7 (5) Flying Squad - TE	SO7 (8) Shootings Team	Grand Total
Last Week Arrest Outcome	Jul-25 to Jul-31 Cautioned	4	11	8 5	6	10 4	7 12	9	14	8 11	10 3	5 8	5	7	6	8					3		1	122 60
, areat Outcome	Summons	1		5	5	+	12	_	1		5	0	+	2	_	0	1	_		_	_	_	_	1
	Charged - Car Jacking	2								2	1				1	1								7
	Charged - Firearms	8	3 6	6 9	4 10	11 21	8 9	3 5	8 14	1	3 16	17 13	6 8	5 8	4	6	33 2	1				1	3	131 147
	Charged - Other Offence Charged - Robbery	1 40	60	70	53	62	69	39	94	6 80	50	70	46	63	50	11 73	2		13	15	11	6	1	966
	Charged - Snatch Theft	-10	1	3	1	1	6	00	7	00	4	5	3	00	3	15			10	10		0	•	49
% charged		46%	44%	57%	30%	57%	48%	57%	49%	52%	41%	53%	53%	50%	49%	46%	90%	100%	76%	71%	69%	64%	19%	49%
	Released Without Charge - Identification Issues	1	1	1	13	4	2		3	4	3		4	3	4	14								57
	Released Without Charge - Insufficient Evidence	14	13	22	39	5	17	3	32	19 7	30	17	24	11	9	33			4	2	1			295
	Released Without Charge - Other Released Without Charge - Victim/Witness Declines	14	4 16	22	2 28	25 8	8 10	3 5	6 30	9	1 28	3 12	8	11 29	3 5	6 40								79 264
% released without		26%	22%	29%	37%	25%	19%	13%	28%	23%	35%	16%	31%	35%	16%	41%	0%	0%	24%	10%	6%	0%	0%	26%
// Tolodood Indio	Outstanding	31	54	17	71	26	49	24	56	31	40	53	15	21	48	24	3	070	2170	4	4	4	17	592
% outstanding		28%	34%	11%	32%	16%	26%	29%	22%	18%	22%	27%	13%	14%	36%	10%	8%	0%	0%	19%	25%	36%	81%	22%
Police Bail?	No	5	1		2			4				1			1		3						1	18
	(blank)		2	4	0	4	04	1	0	1	-	2	0		0	1							44	11
	Yes - Awaiting Forensic Yes - Further Enquiries	19	3 36	4	8 43	2 12	21 16	15	8 34	23	7 27	31	2 10	12	3 40	4 10				2		4	11	73 339
	Yes - Identification	7	12	8	18	8	12	4	14	7	6	19	3	9	4	9				2	4	-	5	151
% outstanding on		23%	32%	11%	31%	13%	26%	23%	22%	18%	22%	25%	13%	14%	35%	10%	0%	0%	0%	19%	25%	36%	76%	21%
Post Charge Bail		9	44	26	19	41	40	9	58	54	26	40	32	37	29	77	2		6	13	6	7	3	578
0/ ====================================	On Bail	5	25	39	39	30	49	34	51	34	41	46	30	37	33	28	15	00/	5	2	3	4000/	750/	546
% charged to cou Court Bail	Int in custody (see note below) Remanded	<b>18%</b> 1	63% 36	<b>30%</b> 16	<b>28%</b> 20	<b>43%</b> 26	43% 36	<b>19%</b> 3	47% 50	61% 25	35% 23	<b>38%</b> 49	51% 28	49% 28	<b>44%</b> 24	73% 71	<b>6%</b> 1	0%	46% 8	87% 11	55% 9	100% 7	75% 2	44% 474
Court Ball	Bail - Conditional	4	12	30	17	34	30	3	25	23	23	24	26	30	24	15	1		1		9	/	2	317
	Bail - Unconditional	4	2	17	21	11	18	29	32	32	19	7	5	15	12	16								240
	(blank)	42	20	25	10	24	8	15	16	9	8	25	4	3	9	4	35	1	4	4	2		1	269
Disposal	Guilty as Charged	2	6	5	5	1	4		2	3	6	3	1	3	6	11	1	_					_	59
	Guilty of Other Street Crime			1	1		0		3					0	4									4
% charged and fo	Guilty of Non-Street Crime	4%	9%	7%	9%	1%	2 7%	1 2%	4%	1 <b>4%</b>	8%	3%	1 3%	2 7%	1 11%	1 11%	3%	0%	0%	0%	0%	0%	0%	10 6%
70 charged and 10	Acquitted	470	070	170	070	170	770	- 70	-170	470	4	070	1	170	1170	1	070	070	070	070	070	070	070	6
	CPS Withdraw Prior to First Appearance				1						1	1												3
	Discontinued - No Evidence Offered	2	1	4	2	1	7		7	2	8		1	3	6	6	_	_					_	50
	Discontinued - Other (please specify)	1	1	1		2	3	3	2	13	3	1	4	1	1	1								37
	Discontinued - Victim Not Attended Discontinued - Witness Not Attended		_		_	_	_	_			2	_	_		2	4	_			_	_	_		8
% charged but dis		6%	3%	6%	3%	3%	11%	6%	7%	17%	18%	1%	8%	5%	14%	11%	0%	0%	0%	0%	0%	0%	0%	7%
	Awaiting Court Result	46	62	77	59	91	76	43	109	70	50	100	55	67	50	81	35	1	13	15	11	7	4	1122
	Grand Total	112	158	155	224	167	190	82	251	170	179	198	118	153	135	229	40		17	21			21	2648

Post Charge bail is not a field on Tracker. To calculate this figure the date difference between the arrest outcome date and the date of first court appearance has been calculated.

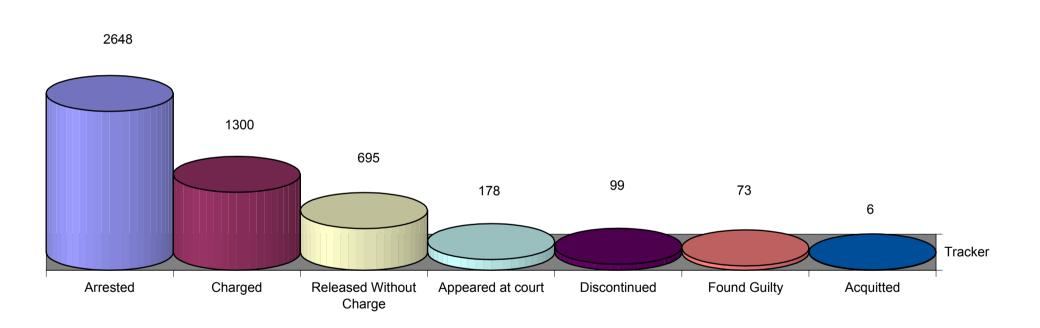
If this is less than two days, it is assumed the person went to court in custody.

There are a number of entries where dates have not been included and these have had to be omitted.

### HO PA Tracker Positive Outcomes v Cases pending w/e 24th July 2002



## HO PA Tracker MPS Arrests since 11th April 2002 w/e 31st July 2002



N.B. There are still only a few cases where the final outcome is reported on Tracker